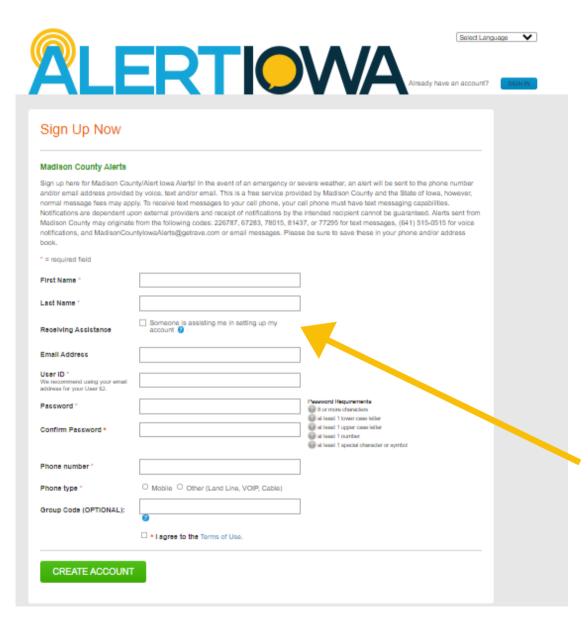
## **ALERT IOWA ONLINE SIGN-UP PROCESS**



Residents can sign up for Alert Iowa online through an online portal. Go to the HSEMD webpage, County EMA webpage, or to Smart911.com to sign up.

Once you are at the sign up page you will be asked to create an account.

You must provide:

Your name,

Phone Number

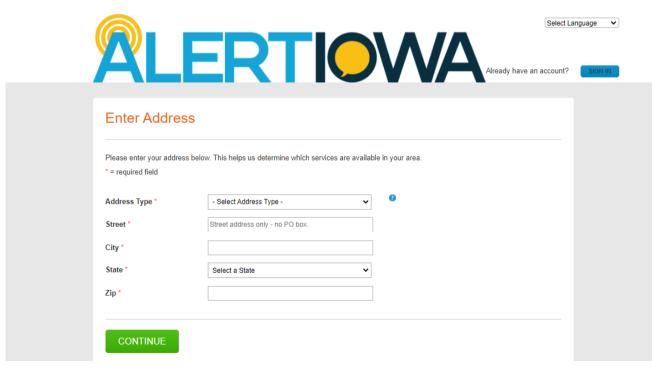
And create a username and password.

Your e-mail address is optional.

The system also allows you to designate some who will provide assistance in setting you up and managing your account. If you choose this option the person assisting will get reminders to update your information on an annual basis.

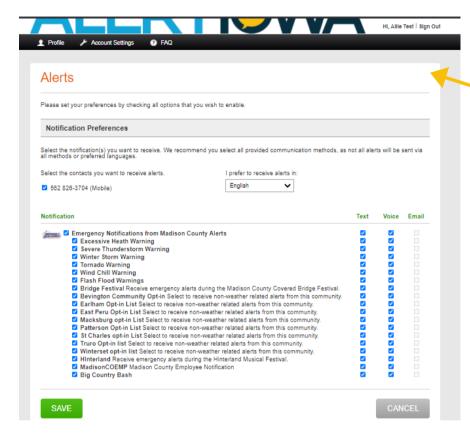


Once you create your account the next few pages will review your personal information. If you choose to not include an email you will be asked to verify, and if you entered in a mobile number you will be asked to verify the carrier by a call.



Lastly you will be asked to enter in an address. This is needed to confirm what alerts you will be offered.

\*\* You can add multiple address in different counties in your profile in a later step.



You can also uncheck the box next to the first alert category and it will deselect all at once, and you can select the alerts and modes you prefer.

once you verify your address, the next screen will display off of the alerts available in your county.

\*\*The system automatically subscribes you to all alerts. To opt out you can click on the blue check box, next to the alert you do not want.



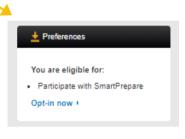


Select your preferred language to view this page here.

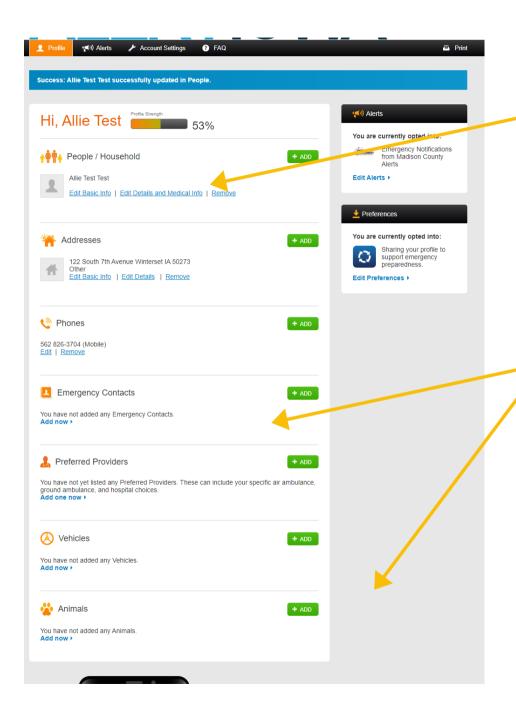
Your main page also tells you what alerts you are currently subscribed to and what alerts you are eligible to subscribe to. Residents can update their preferences at any time through the Alerts Tab in toolbar located at the top of the screen. You can also opt-in to provide personal information to assist in disaster response and first responders under preferences.

If you would like to provide personal information to your local emergency management agency to assist them in response, evacuation and recovery efforts Opt-in under preferences.

Note: Not all Counties may participate in this feature.



= required field		
ccount Holder Informati	on	
ser ID *		
hange password		
mail Address		
irst Name *		
ast Name *		
rofile Update Reminders		
	ilable to 9-1-1, you must log in every 6 months to ensure that your information is up to date.	
ou have no phones confirmed	on your account. 9-1-1 call takers only see profiles associated with confirmed phones. Add a phone	
ou have no phones confirmed account Assistant Inform	on your account. 9-1-1 call takers only see profiles associated with confirmed phones. Add a phone  ation  ur Smart911 profile? Provide their information here. When it is time to update your profile, we will notif	y them so
You have no phones confirmed Account Assistant Information Codes someone help you with you if neede	on your account. 9-1-1 call takers only see profiles associated with confirmed phones. Add a phone  ation  ur Smart911 profile? Provide their information here. When it is time to update your profile, we will notif	y them so
Count Assistant Inform Open Someone help you with you at they can help you if neede	on your account. 9-1-1 call takers only see profiles associated with confirmed phones. Add a phone  ation  ur Smart911 profile? Provide their information here. When it is time to update your profile, we will notif	y them so
Ou have no phones confirmed Account Assistant Inform Opes someone help you with y hat they can help you if neede Assistant's Name	on your account. 9-1-1 call takers only see profiles associated with confirmed phones. Add a phone  ation  ur Smart911 profile? Provide their information here. When it is time to update your profile, we will notif	y them so
Account Assistant Inform Opens someone help you with y hat they can help you if neede Assistant's Name Assistant's Email Address Preferences Share my Profile Your data can help	on your account. 9-1-1 call takers only see profiles associated with confirmed phones. Add a phone  ation  ur Smart911 profile? Provide their information here. When it is time to update your profile, we will notif	r other



If you opt-in to provide your personal information you will notice more fields populate your Profile tab.

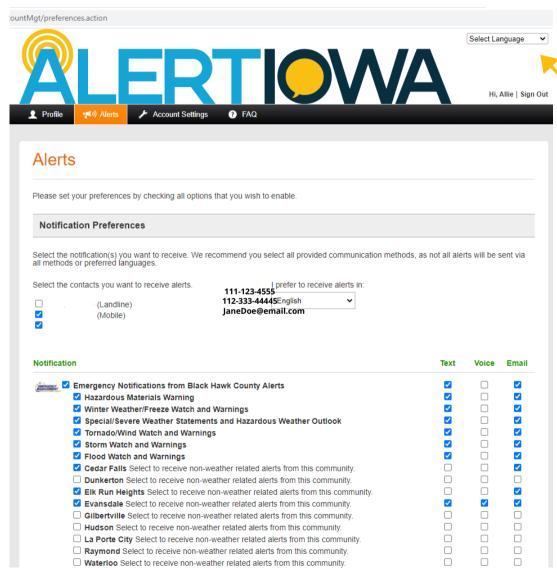
You now have the option to add in personal medical and access and functional needs information. Your emergency management agency can use this information to send preemptive messaging to groups who may need extra time to evacuate, or rely on generators.

You can now populate information about emergency contacts, preferred providers, vehicles and animals in your household.

Some counties use this for response and recovery efforts across the state, and a few counties can pull this information into their 911 dispatch centers when you place a call.

Note: Participation across the State of Iowa is determined on a county basis.

Once you have configures your profile to your liking you can move to the Alerts tab and choose which alerts you want to receive. You can enable alerts to go to the phone(s) and email(s) of your choice, and may be able to opt into additional counties based off of any additional addresses you have added.



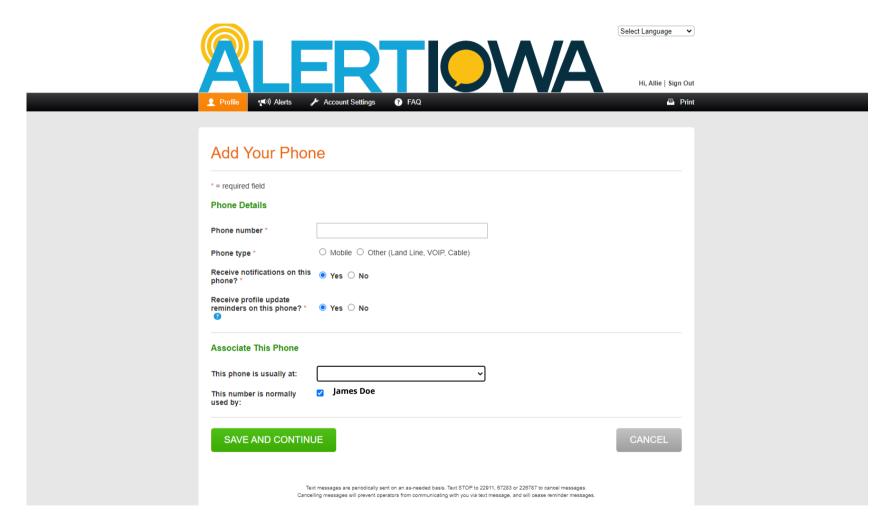
You can also choose the language of your choice for alerts. If your county translates their messages you will receive it in your preferred language. If they do not, the message will still be delivered in English.

## **ADDITONAL SCREENSHOTS**

Adding additional addresses to your account-



## Adding additional phone numbers to your account-



## Setting your account preferences-

